# Object Relational Mapping

Java Persistence Layer

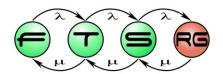
Ákos Horváth

István Ráth

Dániel Varró

Model Driven Software Development

Lecture 4





# Introduction: Obj2Rel mapping

- Goal:
  - Persisted objects over RDBMS
  - Transparent handling of RDBMS from an OO programming language
- Input:
  - Class diagram
- Output:
  - Database schema
  - Query and manipulation operations are embedded into class methods
- Automated SQL code generation





# Object Relational Mapping





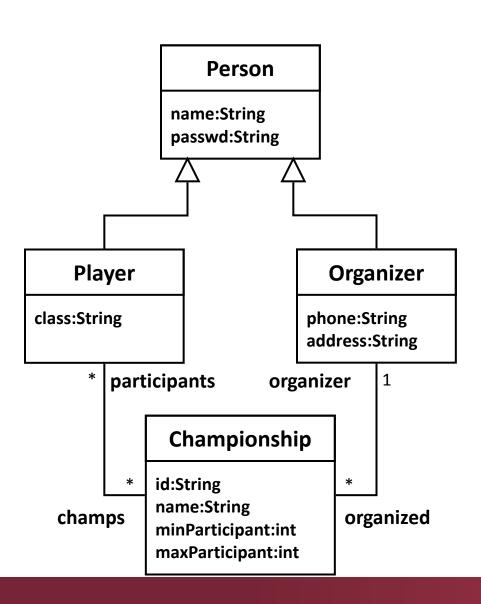
# Performance Optimization Tools

- Object caching
  - Decrease the number of direct RDBMS calls
- Connection pooling
  - Manage RDBMS connections for later usage
- Transaction handling
  - Definition of business level transactions
  - Hiding RDBMS level transaction (from programmers <sup>②</sup> )





#### Metamodel

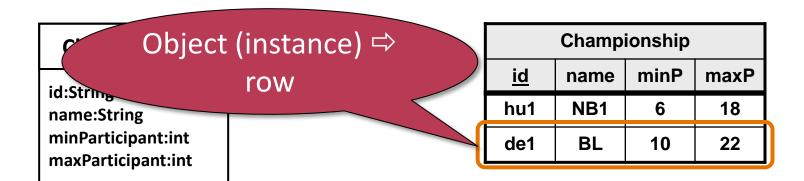






#### Mapping Classes

- General guidelines
  - class⇒ table (relation)
  - o attribute⇒ column (attribute)
  - (unique identifier ) ⇒ primary key







# Attributes of generalization

- Completeness
  - o Is there a person who is not a player or an organizer?
  - Partial vs. complete coverage
- Disjunction
  - Can a person be a player and an organizer at the same time? (multiple inheritance)
  - disjoint vs. overlapping classes
- Multiple mappings





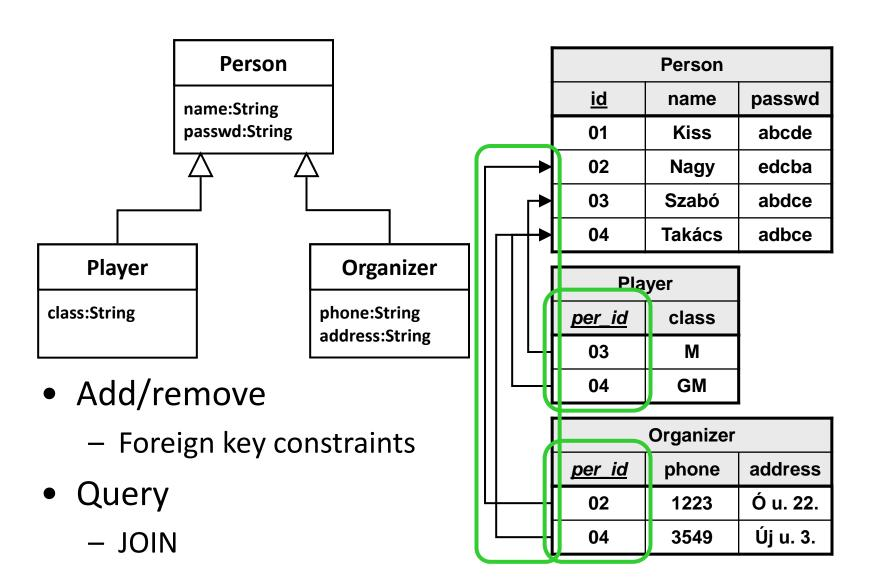
#### Generalization I.

- Vertical mapping
  - + No restrictions
- Steps of the Mapping
  - $\circ$  1 class  $\Rightarrow$  1 table
  - New column: supertype ID, which is a foreign key from the Supertype's ID





# Generalization I. (cont.)





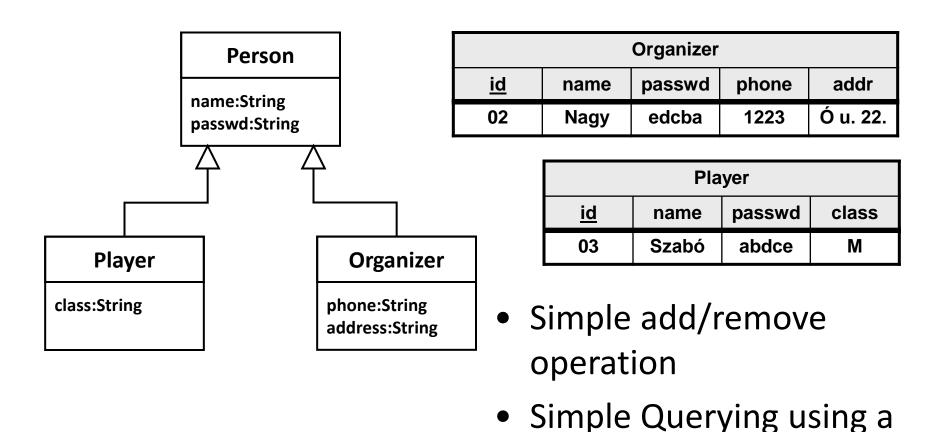


#### Generalization II.

- Horizontal mapping
  - Only for disjoint subclasses
  - Only for complete coverage
- Steps of the Mapping
  - $\circ$  1 subclass  $\Rightarrow$  1 table
  - All attributes from the superclass and the subclass within the table



# Generalization II. (cont.)



Select





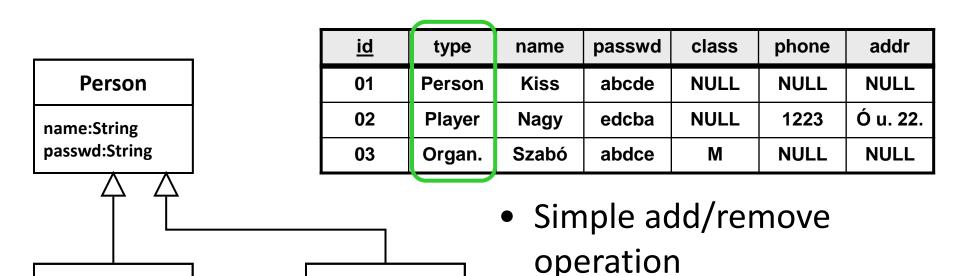
# Generalization III/a.

- Filtered Mapping
  - Only for disjoint subclasses
  - suboptimal storage usage, in case of large number of attributes
- Steps of the Mapping
  - Common table: 1-1 column for the attributes of the super- and the subclasses
  - One additional for column for the type information





# Generalization III/a. (cont.)



Player

Class:String

Organizer

Phone:String

Simple Querying using a Select with type based filtering





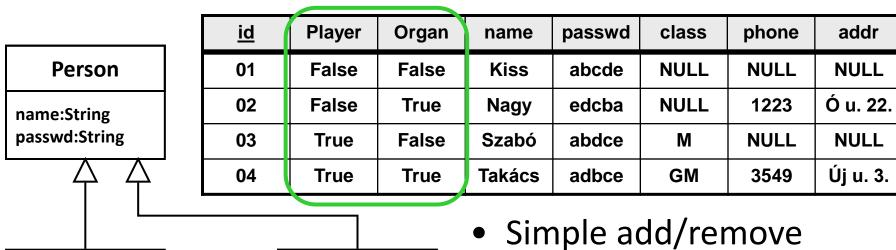
# Generalization III/b.

- Filtered Mapping
  - + For overlapping classes
  - suboptimal storage usage, in case of large number of attributes
- Steps of the Mapping
  - Common table: 1-1 column for the attributes of the super- and the subclasses
  - Boolean type columns for indicating instance of relation





# Generalization III/b. (cont.)



Player

class:String

Organizer

phone:String address:String

- Simple add/remove operation
- Simple Querying using a Select with type based filtering





# Association 1..n (1..1)

#### Organizer

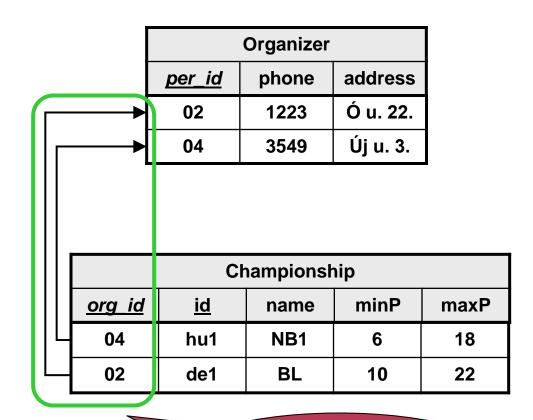
phone:String address:String

1 organizer

\* organized

#### Championship

id:String name:String minParticipant:int maxParticipant:int

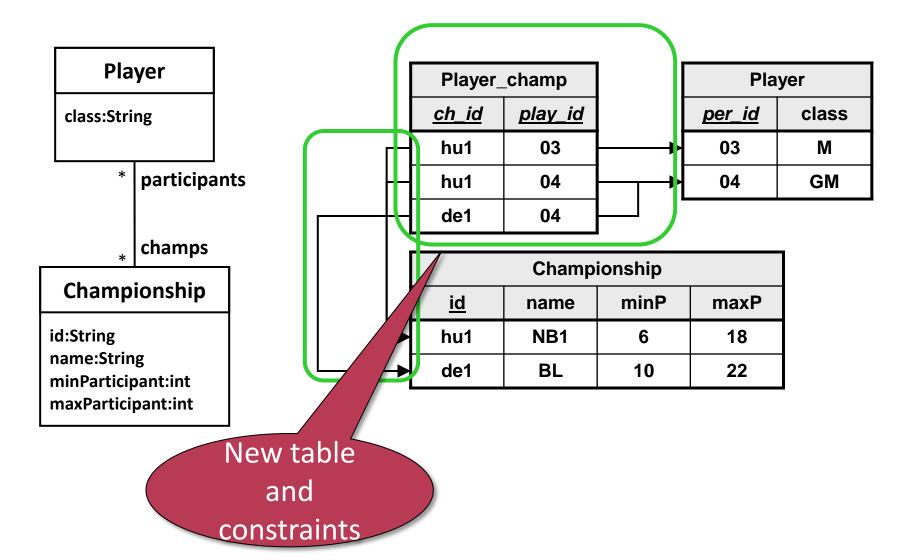


Additional Column and constraints





#### Association m..n







# Java Persistence API





#### **ORM** frameworks

- Many players
  - ActiveObjects
    - Inheritance and annotations
  - Torque
    - Codegeneration from XML configurations
  - O JPA
    - Annotations and/or XML





#### Java Persistence API

- Part of EJB 3 specification
- Hides RDBMS specific parts
- Provides a transparent runtime API for managing Objects that are persisted in an RDBMS





#### JPA providers

- JPA is only an API specification
- Various implementations
  - Hibernate
  - OpenJPA
  - Toplink
  - EclipseLink (official specification implementation)





# Usage of JPA

- Java classes (POJO) with annotations
  - Alternate: directly from XML
    - Overwrites annotations
    - Only for Experts (do not use)
- Basic building block: Entity = persisted class
- All jar that contains a persistence.xml in its META-INF folder is a persisted module
- javax.persistence package





# Defining an Entity

- Java class with @Entity (javax.persistence.Entity) annotated with default constructor
- Usually serializable (implements Serializable)
- Mandatory primary key attribute: @Id
  - Different ID generalization strategy can be defined in the strategy parameter





# Attributes of an Entity

- The persisted attributes can only be managed using getters/setters (JavaBean convention)
- Non persisted (transient) attributes: @Transient
- Types of attributes
  - O Primitive types:

```
String, BigInteger, BigDecimal, java.util.Date, java.util.Calendar, java.sql.Date, java.sql.Time, java.sql.Time, Character[]
```

- o Enum
- Other entity, collection of other entities
- Inner class





# Parameters of the Mapping

#### Default

- the name of the columns and tables are identical of the name of the attributes' and classes' names, respectivly.
- @Table(name="MyTable")
  - @SecondaryTable(s): can be separated into multiple tables
- @Column(name="MyColumn")
- Other parameters for columns
  - o nullable
  - o unique
  - o length





#### Generalization

- Supported from EJB3.0
- Supported modes:
  - One table for one classhierarchy ->
    filtered mapping
  - Separate tables for subclasses with references ->
    vertical mapping
  - One table for one concrete entity → horizontal mapping





#### JPA - Generalization

#### Filtered mapping

- Discriminator column defines the type
- Requires nullable columns for subclass attributes
- On the top of the hierarchy:
  - @Inheritance(strategy=InheritanceType.SINGLE TABLE)
  - @DiscriminatorColumn(name=<columnname>)
- On all other classes:
  - @DiscriminatorValue(<value representing the type>)

#### Vertical mapping

- o @Inheritance(strategy=InheritanceType.JOINED)
- Horizontal mapping
  - Not part of the EJB3.0 specification





#### Other Generalization Modes

- Supertype as a non-entity
  - @MappedSuperClass:-attributes from the annotated class can be used in the subtypes. Will not have a dedicated table in the RDBMS, however, its attributes will be persisted.
  - Non marked will not be persisted
- Abstract Entity
  - Cannot be instantiated, but can be mapped to a table
  - Can be queried





#### Relations

- Based on multiplicity four different:
  - o @OneToOne
  - o @OneToMany
  - o @ManyToOne
  - o @ManyToMany
- Based on direction:
  - unidirectional
  - bidirectional (both entities will have getter/setter methods to manipulate the relation): mappedBy parameter
- Bidirectional OneToMany = Bidirectional ManyToOne
- A relation always has only one container entity





#### Example relation

Employee:

```
@ManyToOne
@JoinColumn(name="company_id")
private Company company;
```

Company:

```
@OneToMany(mappedBy="company_id")
private Collection<Employee> employees;
```

+ getters, setters

- Instead of the @JoinColumn the @JoinTable is used when a separate table is responsible for the relation (e.g., ManyToMany)
- The @ManyToOne relation is required to be defined on the container side!
   (does not have a mappedBy parameter)





# Cascade type of Relations

- What to do with related entities?
  If you insert, update or delete an object, related objects are inserted?, updated? or deleted?
- Can be defined for any relations

```
@OneToMany(cascade={
CascadeType.PERSIST, CascadeType.MERGE})
```

- Possible values:
  - PERSIST
  - MERGE
  - REMOVE
  - REFRESH
  - o ALL
- Default: no cascade, everything have to be persisted by hand





#### **Fetch**

- What to do with relating entities when we load an entity? Load all entities on its relations?
- Can be defined for all four relations
   e.g.,@OneToMany(fetch=FetchType.LAZY)
- LAZY: will not be loaded only if they are explicitly referred
  - Does not consume memory but requires +1 select
- EAGER (default): load all entities on its relations
  - Faster but requires more memory
- Fine tuning options:
  - Set LAZY in general and only use EAGER when we know that we will use the entities from that particular relation.
     Use fetch join in the EJB-QL query, e.g.,

SELECT c from Customer c LEFT JOIN FETCH c.orders





# Problems with Lazy fetch

- In case of detached state only those objects will be present that were used before.
- If we merge an entity back after a detached state then all relations (their target objects) that were not fetched will be deleted from the RDBMS.
- The Lazy is just an advice. The persistence provider may switch to Eager.



#### Persistence context

- The set of entities handled by the persistence provider
- Identification with the name of the persistence unit
- Getting the Entity manager e.g.:

```
EntityManagerFactory factory =
  Persistence.createEntityManagerFactory(
  PERSISTENCE_UNIT_NAME); //parameter in the
  persistence.xml
EntityManager entityManager =
  factory.createEntityManager();
```





# **Entity Manager**

- Responsible for handling the entities
- Responsible :
  - Life-cycle of the entities
  - Synchronization with the RDBMS
  - Querying the entities



# Transaction handling

#### Properties:

- Atomic
- Consistent
- Isolated
- Durable

#### API call:

- o entityManager.getTransaction().
  - begin()
  - commit()
  - rollback()





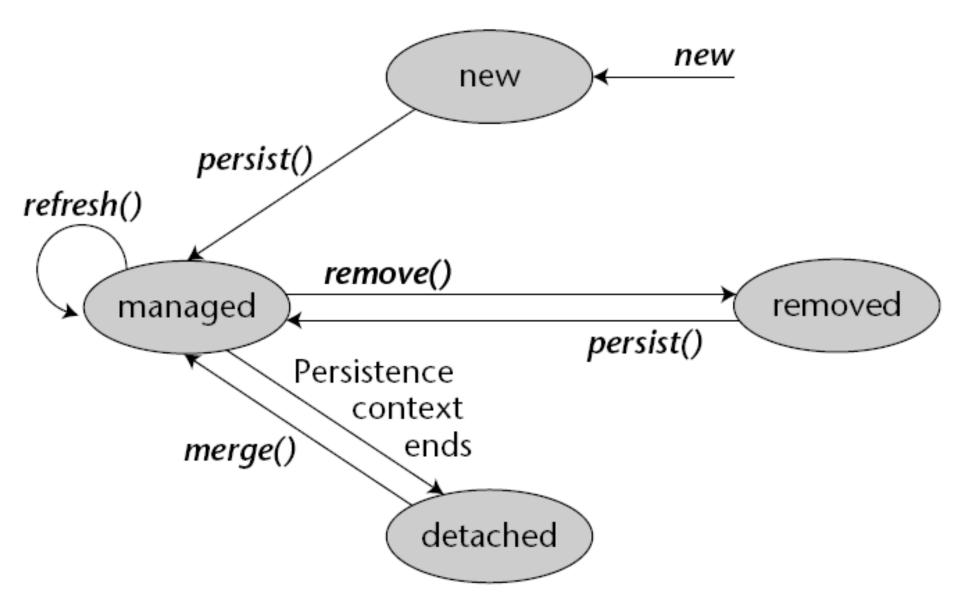
# **Entity Life-cycle**

- new: will be in this state when created using the new command, exists only in the memory. Will not be synchronized to the RDBMS.
- managed: the entity is present in the database and is part of a persistence context. Manipulations will be executed on the database side either at the end of the transaction or at an explicit flush() call.
- detached: the entity is present in the database but is NOT part of a persistence context.
   Similar like a DTO (Data Transfer Object)
- removed: part of the persistence context, however it is marked for deletion from the database





# **Entity Life-cycle**







# Entity life-cycle callbacks

- Annotations for callback methods
  - o @PrePersist
  - o @PostPersist
  - o @PreRemove
  - o @PostRemove
  - o @PreUpdate
  - o @PostUpdate
  - o @PostLoad
- Persistence provider will execute the callbacks
- Can be defined in separate class
  - o Binding using the @EntityListener
  - Its methods receive the entity as their input parameter





## Database synchronization

- In general executed in all commit calls
- Can be explicitly executed using the Entity Manager:
  - o flush (entity):
     writes the manipulations to the RDBMS
  - o refresh (entity):
     Reads the changes from the RDBMS





### Queries

- Simple query based on the primary key:
  - <T> T find(Class<T> entityClass, Object primaryKey)
- Complex queries:
  - o Java Persistence Query Language (JPQL, a.k.a. EJB-QL): public Query createQuery(String ejbqlString)
    - Example query:

      SELECT DISTINCT OBJECT(p) FROM Player p WHERE

      p.position = ?1 AND p.name = ?2
  - O SQL: public Query createNativeQuery(String sqlString)





## Queries

- Safe parameter handling:
  - Based on name or index
    - setParameter(String, Object)
    - setParameter(int, Object)
- Getting the result:
  - ogetSingleResult()
  - ogetResultList()
- Manipulation
  - executeUpdate()
  - Can be executed in batch mode





## Concurrency

### Two opportunities

#### Optimistic

- Annotate an int or TimeStamp attribute with the @Version tag
- Persistence provider increments this value at all commits on the entity
- Throws *OptimisticLockException* if the value is higher in the RDBMS then the one in the memory.

### Explicit locks

- entityManager.lock(Object entity, LockMode)
- LockMode: READ or WRITE
- Can only be called within a transaction!





# JPA 2.0





### JPA 2.0 Features

- Richer mappings
- Richer JPQL
- Pessimistic Locking
- Criteria API
- Cache API
- Many more





# JPA 2.0: Richer Mapping

- Supports collection of basic types and embeddables
  - > In JPA 1.0, only collections of entities were supported
- Supports multiple levels of embeddables
- Embeddables containing collection of embeddables and basic types
- PrimaryKey can be derived entities
- More support for Maps...





# JPA 2.0: Collection of Basic Types

```
Mapped by default in
@Entity
                           ITEM TAGS
Public class Item {
  @ElementCollection
  private Set<String> tags;
                          Mapped in TAGS
@Entity
Public class Item {
  @ElementCollection
  @CollectionTable(name="TAGS")
  private Set<String> tags;
```





## JPA 2.0: Richer JPQL

- Added entity type to support non-polymorphic queries
- Allow joins in subquery FROM clause
- Added new operators
  - > INDEX (for ordered lists)
  - > CASE (for case expressions)
  - > more
- Added new reserved words
  - > ABS, BOTH, CONCAT, ELSE, END, ESCAPE, LEADING, LENGTH, LOCATE, SET, SIZE, SQRT, SUBSTRING, TRAILING





## Example: JPQL CASE Expression

```
@Entity public class Employee {
   @Id Integer empId;
   String name;
   Float salary;
   Integer rating;
  // ...
UPDATE Employee e
SET e.salary =
       CASE WHEN e.rating = 1 THEN e.salary * 1.05
            WHEN e.rating = 2 THEN e.salary * 1.02
            ELSE e.salary * 0.95
       END
```





## JPA 2.0: Locking Enhancements

- JPA 1.0 supports only optimist locking
- JPA 2.0 adds pessimistic locking
- Multiple places to specify lock
  - > read and lock
  - > read then lock
  - > read then lock and refresh

```
public enum LockModeType {
OPTIMISTIC,
OPTIMISTIC_FORCE_INCREMENT,
PESSIMISTIC,
PESSIMISTIC_FORCE_INCREMENT,
NONE
```





### JPA 2.0: Criteria API

- Strongly typed criteria API
- Object-based query definition objects
  - rather than string-based
- Like JPQL
- Uses a metamodel Compile time type checking using Generics
  - Each entity X has a metamodel class X\_
  - Criteria API operates on the metamodel





## JPA 2.0: Caching

- Supports the use of a second-level cache
- Cache API
  - > contain(Class, PK)
  - > evict(Class, PK), evict(Class)
  - > evictAll()
- @Cacheable annotation on entities





### References

- Mike Calvo: JPA and Hibernate
  - http://www.slideshare.net/adorepump/jpa-andhibernate-presentation
- Gordon Yorke: EclipseLink JPA
  - http://www.slideshare.net/pelegri/eclipselink-jpapresentation
- Markus Eisele: New features of JSR-317
  - http://www.slideshare.net/myfear/new-features-ofjsr-317-jpa-20



